

CIR-W4SUSW2608G

DDR4 WIDE TEMP. SO-DIMM 2666MHz 8GB

Description	Specifications				
This specification defines the electrical and mechanical	Density	8GB			
requirements for 260 pin, 1.2 V (VDD), Double Data	Pin Count	260pin			
Rate, Synchronous DRAM Dual In-Line Memory Modules	Type	Unbuffered			
(DDR4 SDRAM SO-DIMM). This DDR4 SO-DIMM is	Dimensions	69.60mm x 30.00mm			
intended for use as main memory when installed in PCs,	ECC	Non-ECC			
laptops and other systems.					
Reference design examples are included which provide	Component Config	1G x 8 bit			
an initial basis for DDR4 SO-DIMM designs.	Data Rate	2666 MHz			
Modifications to these reference designs may be required	CAS Latency	19			
to meet all system timing, signal integrity and thermal	Voltage	1.2V			
requirements for DDR4-2666 support. All DDR4	PCB Layers	8			
SO-DIMM implementations must use simulations and lab	Operating Temp.(TCASE)	-40°C~+85°C			
verification to ensure proper timing requirement and	Module Ranks	Single Rank			
signal integrity in the design.					

Features

- JEDEC Standard 260-pin Dual In-Line Memory Module
- Intend for PC4-2666 applications
- Inputs and Outputs are SSTL-12 compatible
- $VDD=VDDQ = 1.2V\pm0.06V$ (1.14V~1.26V)
- Programmable CAS Latency(posted CAS): 11,12,13,14,15,16,17,18,19
- Low-Power auto self-refresh (LPASR)
- SDRAMs have 16 internal banks for concurrent operation (4 Bank Group of 4 banks each)
- Normal and Dynamic On-Die Termination for data, strobe and mask signals
- Data bus inversion (DBI) for data bus
- Fixed burst chop (BC) of 4 and burst length (BL) of 8 via the MRS
- Selectable BC4 or BL8 on-the fly (OTF)
- Fly-By topology
- Terminated control, command and address bus
- RoHS and Halogen free

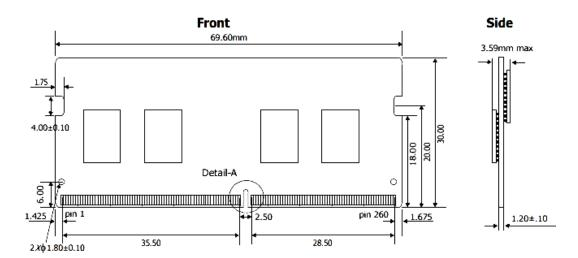


Speed Grade

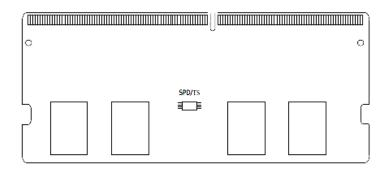
Frequency	Data	CAS Latency Support								
Grade	Transfer Rate	CL11	CL12	CL13	CL14	CL15	CL16	CL17	CL19	CL-tRCD-tRP
DDR4-2666	PC4-21300	1600	1600	1866	1866	2133	2133	2400	2666	19-19-19

Package Dimensions

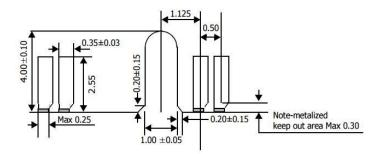
Unit: mm



Back



Detail - A



Tolerances: ± 0.15mm unless otherwise specified