

CIR-V4DESX2632G

DDR4 DIMM 2666MHz 32GB with ECC

Description

This specification defines the electrical and mechanical requirements for 288 pin, 1.2 V (VDD), Double Data Rate, Synchronous DRAM Dual In-Line Memory Modules (DDR4 SDRAM ECC U-DIMM). This DDR4 ECC U-DIMM is intended for use as main memory when installed in PCs, laptops and other systems.

Reference design examples are included which provide an initial basis for DDR4 ECC U-DIMM designs. Modifications to these reference designs may be required to meet all system timing, signal integrity and thermal requirements for DDR4-2666 support.

All DDR4 ECC U-DIMM implementations must use simulations and lab verification to ensure proper timing requirement and signal integrity in the design.

Specifications						
Density	32GB					
Pin Count	288pin					
Туре	Unbuffered					
Dimensions	133.35mm x 31.25mm					
ECC	with ECC					
Component Config	2G x 8 bit					
Data Rate	2666MHz					
CAS Latency	19					
Voltage	1.2V					
PCB Layers	8					
Operating Temp.(TCASE)	0°C~+85°C					
Module Ranks	Dual Rank					

Features

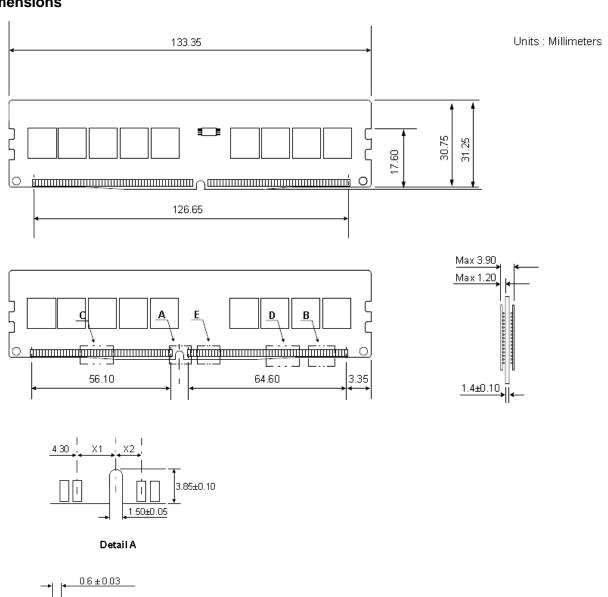
- JEDEC Standard 288-pin Dual In-Line Memory Module
- VDD=VDDQ = 1.2V±0.06V (1.14V~1.26V)
- Programmable CAS Latency(posted CAS): 11,12,13,14,15,16,17,18,19
- Low-Power auto self-refresh (LPASR)
- SDRAMs have 16 internal banks for concurrent operation (4 Bank Group of 4banks each)
- Normal and Dynamic On-Die Termination for data, strobe and mask signals.
- Data bus inversion (DBI) for data bus
- Fixed burst chop (BC) of 4 and burst length (BL) of 8 via the MRS
- Selectable BC4 or BL8 on-the fly (OTF)
- ECC Function
- RoHs and Halogen free

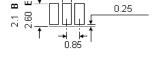


Speed Grade

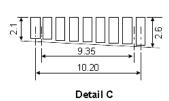
Frequency	Data	CAS Latency Support					01 (505 (55			
Grade	Transfer Rate	CL11	CL12	CL13	CL14	CL15	CL16	CL17	CL19	CL-tRCD-tRP
DDR4-2666	PC4-21300	1600	1600	1866	1866	2133	2133	2400	2666	19-19-19

Package Dimensions





Detail B,E



9.35 10.20 Detail D

Tolerances : \pm 0.25mm unless otherwise specified